

TCA Software Solutions

Innsist Analytics

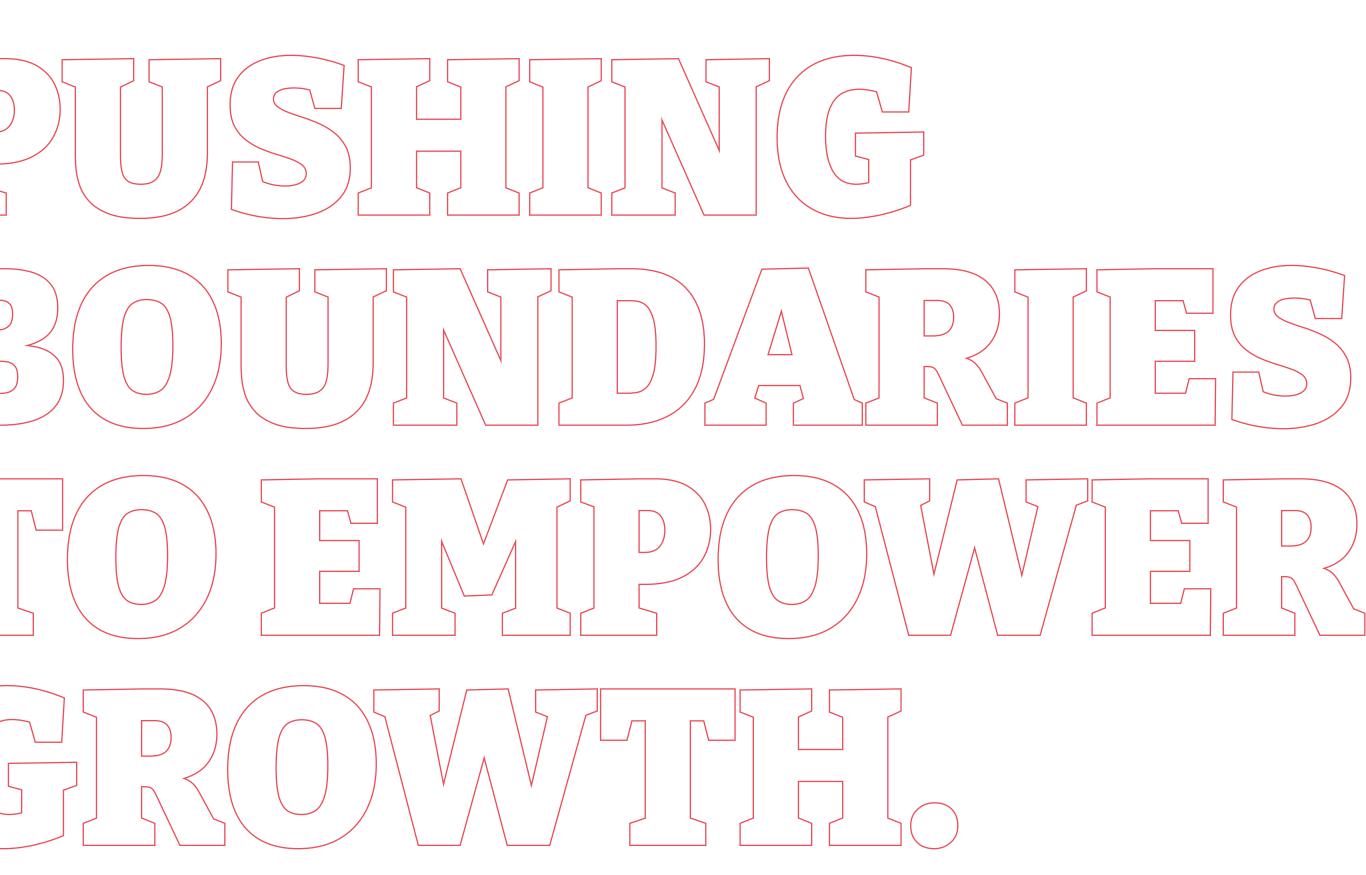
Hospitality Software to empower business growth



Contents

Product description	3
Market Segments	4
Innsist [®] Analytics throughout the guest journey	6
Industry challenges & solutions	7
Key functionality	8
Product Technology	15
Innsist [®] portfolio	17
Related products	18
TCA services	19
Some of our clients	22









Innsist® Analytics transforms the transactional data generated by the products family into a more convenient way to work with plenty of information for better decision making.

Innsist® Analytics uses Business Intelligence and Business Analytics techniques to handle historical information, current business data, and to predict the future demand through standard statistical methods. It covers all business areas including financial, purchasing, hotel operation, food & beverage, spa, retail stores, and guest history & preferences.

Modules included:

Financials & Purchasing

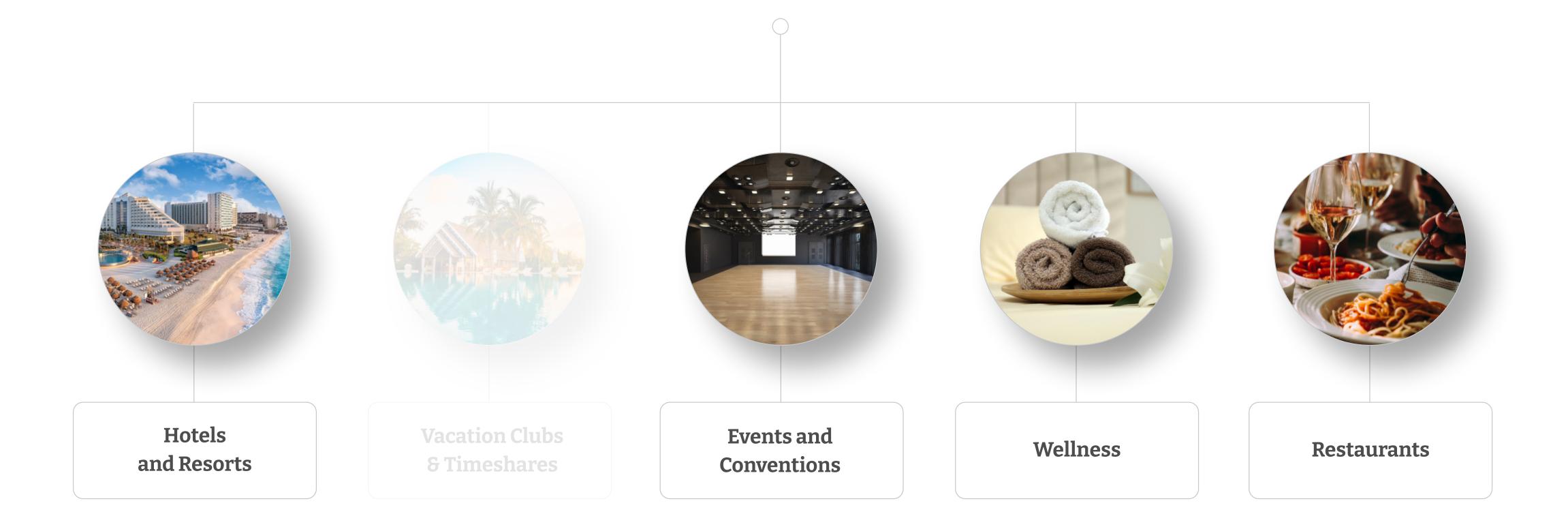
- Financials
- Purchasing

Hotel operations

- Rooms Operation
- Food & Beverage
- Spa
- Giftshop Retail
- Guests
- Demand Forecasting



TCA Innsist[®] Analytics has a deep industry specialization that empowers extraordinary guest experiences and business growth in:



TCA INNSIST[®] ANALYTICS

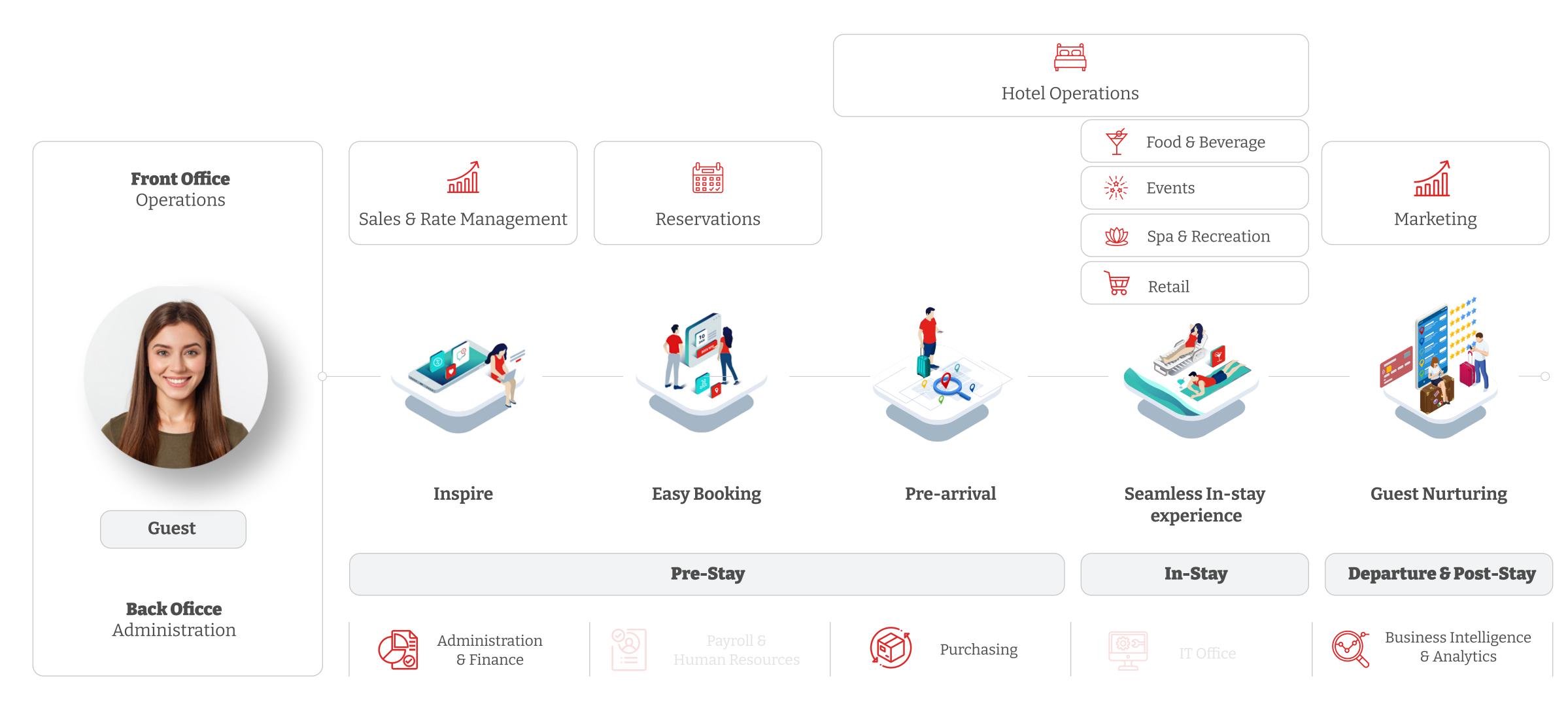
Inssist[®] Analytics gives you precise information in each business area to take advantage in a very competitive business environment.



PUSHING BOUNDARIES TO EMPOWER GROWTH



End-to-end business intelligence: Innsist[®] Analytics extracts, transform and centralize high volumes of information generated during your hotel's daily operational and administrative processes.





With Innsist[®] Analytics, gain better insights from your hotel data and reports to address big business challenges.

Lack of information is hindering decision making in the hospitality industry.

With so many businesses to choose from, it can be difficult to find the one that provides the high-level information the hospitality industry really needs.

The solution

The most representative hotel chains in the Hospital-The solution ity business rely on Innsist® Analytics for the most relevant industry KPIs. With standard and specialized Innsist[®] Analytics provides visual tools to better analyze the information stored in the data warehouse. reports, maps, and dashboards, businesses can save time and avoid using ratios that don't make sense.

Large companies often struggle to focus on critical information.

athe important factors and make timely decisions. This can be particularly challenging for hotel chains or groups with multiple properties.

The solution

Innsist[®] Analytics provides a complete overview of your properties and revenue centers, from operation- tion for planning and execution. al to financial information. This allows you to make better decisions at the right moment.



Difficulty to leverage high volumes of information with a clear purpose.

All the Innsist[®] software used at your properties, restaurants, spas, and retail stores can generate a lot of data on a day-to-day basis. While it may be difficult to keep up with all of this information, it can be put to good use by improving your business as a whole.

Without accurate demand forecasting, the business cannot achieve the expected success.

Without proper demand forecasting, the business cannot be well prepared to receive more guests or adequately serve new customer needs.

The solution

Innsist[®] Analytics uses specialized forecasting methods to help our customers get the most accurate informa-













Key Functionality

Inssist[®] Analytics was designed based on extensive hospitality experience and knowledge to provide organization leaders with key information at the right time to make profitable business decisions.





Financials & Purchasing Analytics





PUSHING BOUNDARIES TO EMPOWER GROWTH.



ТСА



	TCA software	Region REGIÓ	NI 01	REGIÓN	92	Marca MAI 0	RCA N
	Ejercicio 2019 👘	Real Presug 0.4bm	p Mes @Año Ant	Mes		1.16	26
	Indicador Ingensos Hotel	0.2bn	212× 2019	_	481746 4811K 2020		
	ingensos Habilaciones		les, Vær vs Pres, ' ecrease 🌒 Total 🌗			es, Var vs AA	and % W
1	Ingresos AyB	0.8M					
	ingresos Empresa	0.4M	0.1914				
	TCA	0.0M	[nero	REGÓ	N 01	Febrero	R
(TCA software	REGION	5N 01	REGIÓN	02	Marca	RCA N
,	Ejercicio 2019 () Periodo	Real and Pre	,752 ,848 (+224 525		0	Real and Ar	10 ANI MA 75
	Enero Febrero)	Real Presup 0.4bm	o Mes @Año Ant				
	Marzo	0.26n		750.275 100.275	E		4b 2b
and a	Ingresos Hotel	0.0bn		REGIÓN 0			Ob
	ingresos Habitaciones	Real Presu O.4bn O.2bn	p Mes @Afo An 1.841		223100		2M 4 1M 2
	Ingresos AyB	0.0bn	M01 Real Pre		MO2	No Art Mer	0M 0
	ingresos Empresa	REGIÓN 01 M01 CCD OID RIM M02	1,334,002 37 1,282,121 847,546 431,482 2,992	5,036,621 1,285,935 812,588 444,164 29,183 1,750,686	-99.64% -0.30% 4.31% -2.85% -89.75%	1,874,521 1,860,537 1,138,518 722,019 0	-28.84% -31.89% -25.55% -40.24%

Financials & Purchasing

Financials

- o Financial Statements
- Revenue Ο

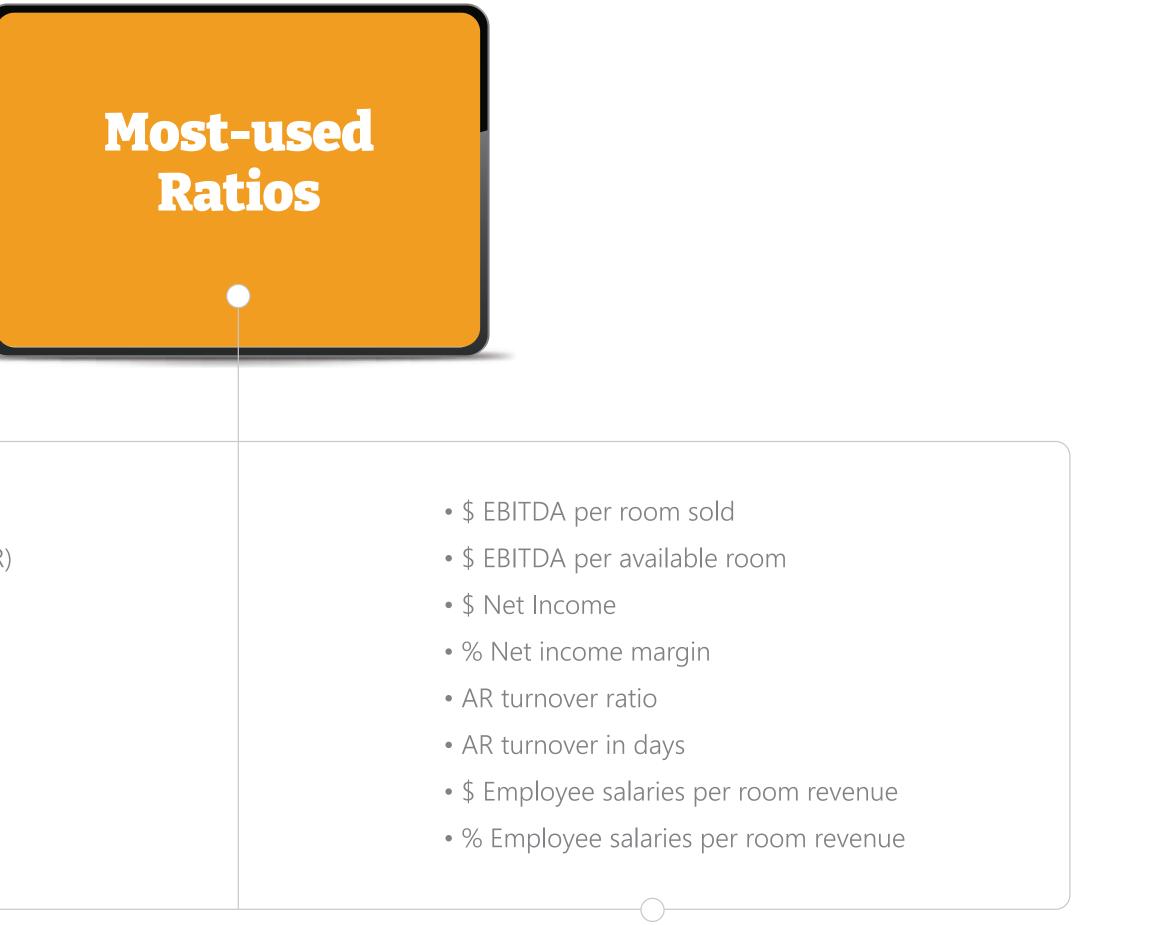
-0

- Benchmarking Ο
- Rooms Division Costs & Expenses Ο
- Food & Beverage Costs & Expenses Ο
- Account Receivables & Aging Ο
- o Employees

Purchasing

- o Suppliers
- Purchasing Ο
- o Inventory





- \$ Revenue per booking
- \$ Average daily room rate (ADR)
- \$ GOP
- % GOP
- \$ GOP per room sold
- \$ GOP per available room
- \$ EBITDA
- % EBITDA

Hotel Operations Analytics

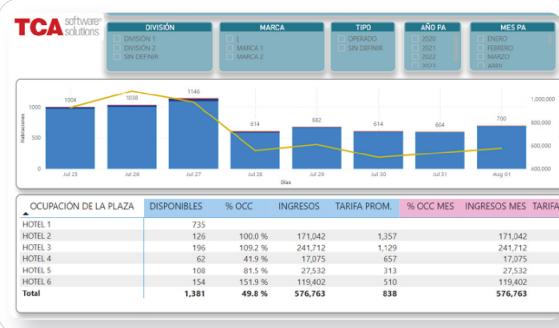












		INTEL		1150																		
	HOTEL 1 HOTEL 2 HOTEL 3 HOTEL 4 HOTEL 5	IOTEL.	2018 2018 2018 2018 2018 2018	-02 -03 -04	MES PA 2018-01 2018-02 2018-03 2018-04 2018-05	⊢ Export ∨ 🧐 (Chat in Tearns 🛛 🖗	Get insights 🖾 Su Hotel 1	bscribe ···· HOTEL		AÑO 2018	MES ENERO					rsights 🖾 Subse Marca		Canal Convoltador	Cliente	Mone NAL	
	Concepto	Mes Actual	Mes PA	Diferencia	% Crecimiento	TCA	software" solutions	Hotel 2 Hotel 3 Hotel 4 Hotel 5 Hotel 6			2019 2020 2021 2022 2023	FEBRERO MARZO ABRIL MAVO JUNIO	Filters	tspanel Segn Ø Searth COMPLEMENT	ngles 5 ento	HOTEL 2 HOTEL 3 HOTEL 4 HOTEL 5	TUAL (REAL PARTIC	Si ON OPACIÓ ACTUAL F	DIRECTO DIRECTO HOTEL FAX INTERNET % ADR ACTI PARTICIPACIÓ (REAL 1	AUFREDO ARCI ALIANZA COO APPLE VACATIX ASPS TOLIRS S UAL OCC ACTUAL IN (BEAL +	E AG IPER ONS I.A. D	↑ ↓ 11 . ADR OCC PPTO.
%OCC		21.44% 2,602.60	21.44% 2,602.60	0.00%	0.00% 0.00%	95.0		ADR	REVPAR	CUARTOS NOCHE	DENSIDAD POR	PERSONAS		GROUPS & CO TOUR OPERAT TRANS, ECOM TRANS, INDIV Segment	IRS NERCE NJAL	ENE FEB MAR	17,782	GRESOS (REAL + UBROS) 3.89% 12 28.86% 108 35.30% 121	28.27% 1,	 UBROS) 482 0.03% 222 0.27% 334 0.28% 	0 (
REVPAR	R ad por Habitación	558.06 2.74	558.06 2.74	0.00	0.00%			1,089.02	83.24	338,607	LABITACIÓN 2.07	701,538		COMPLEMENT COMPLEMENT COMPLEMENT	RES CORTESIAS RES INSPECTIO RES TRIPS	ABR MAY JUN JUL AGO	0 35,438 5,075 1,847	0.00% 20 7.75% 25 1.28% 7 0.40% 2	5.24% 6.54% 1,	0 0.05% 418 0.06% 839 0.02%	0 0	
Cuartos Persona		808,994.00 2,217,583.00	808,994.00 2,217,583.00	0.00	0.00 %	637		menores	men gra 43,719	JUNIORS 36	INFANTES 83	plan gem 87.00		ECOMMERCE ECOMMERCE ECOMMERCE ECOMMERCE	TA DOMESTIC TA INTERNATIO DCIALS CLUB JEBSITE	SEP OCT NOV DIC	25,829 66,370 7,930 2,800	5.65% 23 14.51% 52 1.73% 8 0.61% 4		923 0.00% 123 0.06% 276 0.12% 991 0.02% 700 0.01%	0 0	
Adultos Men Gr		1,646,805.00	1,646,805.00 103,936.00	0.00	0.00 %		I							GRO. & CONV GRO. & CONV GRO. & CONV GRO. & CONV INDIVIDUAL EI	INCENTIVE SOC. LEISURE RELIGIO MEETINGS IVAC. CLUB	Total	457,331 1	100.00% 382	100.00% 1,"	197 0.08%	0 0	
Menore	5	434,663.00 26,675.00	434,663.00 26,675.00	0.00	0.00 %																	
Juniors		5,504.00	5,504.00	0.00	0.00 %		-	-		-		·+	+ 88%		ons							







Hotel Operations

Rooms Operation

- Rooms Reservations Ο
- Rooms Revenue Ο
- Rooms Occupancy Ο
- Agencies & Companies Production Ο

Food & Beverages

- F&B Revenue Ο
- F&B Production Ο
- F&B Inventory Ο

Spa

- Spa Treatments Revenue Ο
- Spa Retail Revenue Ο
- Spa Production Ο
- Spa Therapists Commissions Ο
- Spa Inventory Ο

Giftshop Retail


- Giftshop Revenue Ο
- Giftshop Inventory Ο

Guests

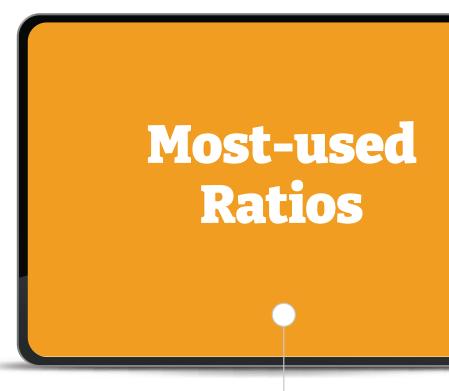
- o Guests Genders
- Guests Ages Ο
- Guests Geolocations Ο
- Reservations Ο
- Non-returning Guests Ο

Demand Forecasting using ARIMA and Hol's Winters' methods

- o Revenue forecast
- Reservations forecast Ο
- Room nights forecast Ο







• \$ Average daily room rate (ADR)	• # Roc
• \$ Revenue per available room (RevPAR)	• % Ho
 % Internet bookings 	• % Ro
 % Canceled reservations 	• # Roc
 % Bookings conversion rate 	• # Occ
 % No show rate 	• # Paid
• \$ Rooms revenue	• # Gue
 \$ Food & beverage revenue 	• # Adu
 \$ Other services revenue 	• # Jun
	• # Chi

- ooms sold
- lotel occupancy
- oom occupancy
- oom inventory
- ccupied rooms
- aid occupied rooms
- uests per room
- dults per room
- niors per room
- nildren per room

- # Infants
- # Employees
- # Employees per occupied room
- \$ Employees cost
- % Staff turnover
- % Rooms booked through
- own reservation channels
- # Occupied rooms with discounts and house use

Our technological DNA allows us to create innovative software applications that are at the forefront of the hospitality industry.

Innsist[®] Analytics technology offers:

Browser and mobile app technology that enables Innsist[®] Analytics to run on PC, tablet or any mobile device. Delivery model: On-cloud.





TCA INNSIST® ANALYTICS

Take your business to the next level with TCA Innsist[®] specialized software applications portfolio.



PUSHING BOUNDARIES TO EMPOWER GROWTH



TCA Hospitality Software Applications

Front Office

Hotel Suite

- Property Management System
- Front desk Mobile App
- Hotel Services Mobile App
- Web Check In
- Reservations Mobile App
- My Stay Mobile App
- In-Room TV App
- Guest History
- Central Web Services Bus
- Hotel Web Services Bus
- Electronic Billing Portal
- Vacation Club & **Timeshare Management**

Revenue Centers Suite

- Event & Group Management
- POS Restaurants
- POS Waiter Mobile App
- POS Hostess
- Restaurant QR-Code Menu
- Restaurant Booking
- Kitchen Display (Upcoming release)
- POS Giftshop
- POS Spa Salon
- Spa Management
- Spa Concierge Mobile App

3rd-party Interfaces

Main Operation

- Call Accounting Interface
- Keyless System Interface
- Internet Interface
- Payment Gateways Interface
- TV System Interface
- PBX Interface
- ID Reader Interface
- Minibar System Interface
- Check In/Out Kiosk Interface

Tax certification providers

- Electronic Billing Interfaces
- Electronic Billing Portal Interface

Distribution

- Hotel Booking Engine Interface
- Revenue Management Systems Interface
- Channel Management Systems Interface
- Timeshare Interface

Back Office

Administration & Finance Suite

- Financials
- Purchasing
- Supplier Portal
- Payroll
- Fixed Assets (Upcoming release)

Reports & Analytics

Analytics Financials & Purchasing

- Financials
- Purchasing

Hotel operations

- Rooms Operation
- Food & Beverage
- Spa
- Giftshop Retail
- Guests
- Demand Forecasting

Reports & Monitoring Suite

- Reporting Services
- Interfaces Monitor

• GDS/OTA/CRS's Interface

CRM

- Loyalty Systems Interface
- CRM Interface
- Survey System Interface

Other 3rd-party Vendors

- PMS Interface
- POS Interface
- SPA Interface
- Back Office Interface
- Employee Access Control Interface
- Guest Mobile App Interface





TCA Innsist[®] Analytics Parent products

Front Office

Property Management System POS Restaurants POS Giftshop Spa Management

Back Office

Financials Purchasing

Service-oriented

Services

We generate long-lasting relationships with our clients, by becoming strategic technology partners.



PUSHING BOUNDARIES TO EMPOWER GROWTH

Extract the full potential of our technology


Service-oriented


We are committed and obsessed with generating successful and high-quality technology projects to help our clients materialize their strategic business vision.

Our services are managed by people with deep industry, business, and technology expertise so that our customers can get the most out of the software applications, optimize the value of their investment, and maximize their performance.

 \wedge











Installation & training

Project and software are uniquely configured to specific customers' needs through a distance, on-site, or hybrid implementation process.

Application Support & Maintenance

Helpdesk support to help our customers to have an uninterrupted operation through our software products. 24/7 multilingual service with technicians that understand the in-depths of the business operation.

Account Managing & Consulting

Consultants with deep knowledge in products and industry business are assigned to each account to help customers improve and maximize productivity by taking advantage of the full potential of TCA solutions.

Cloud Support

Cloud managed services that include: resources management, monitoring, information security, backups, and infrastructure restore management.








We have gained the trust of the greatest players in the Hospitality industry, by helping them solve their business challenges through technology, and increasing their possibility of building industry-defining companies.



TCA Hospitality: Some of our hotel group clients



TCA Hospitality: Some of our hotel group clients










TCA Hospitality: Some of our hotel group clients










TCA Hospitality: Some of our independent hotel clients









To stand out in the hospitality business, hoteliers need to push boundaries to be at the forefront of the ever-evolving guest expectations.

At TCA Hospitality, we are committed to delivering innovative, accessible, specialized software applications and services that enable better guest experiences and more efficient and profitable businesses.

ventas@tca-ss.com / +52 (81) 8288-1130 / www.tca-ss.com

